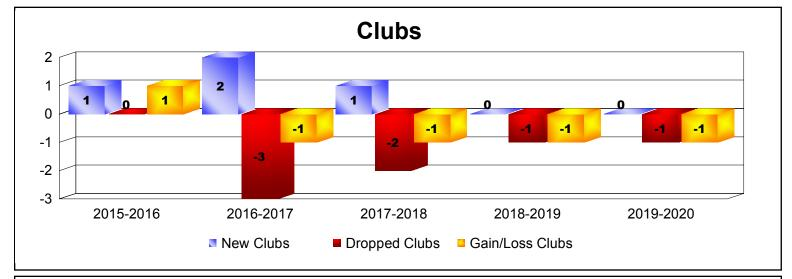
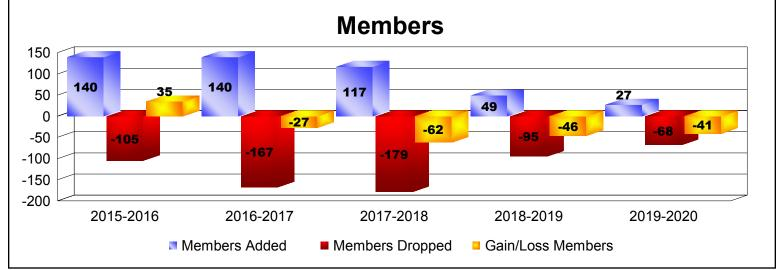
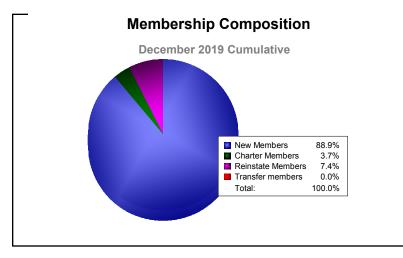
District 4 L1

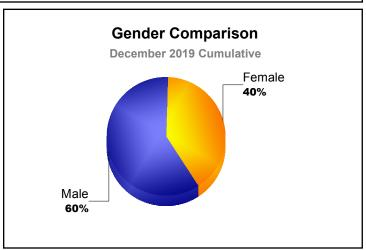
As of December 2019 Cumulative

Year	New Clubs	Dropped Clubs	Gain/ Loss Clubs	New Members	Charter Members	Reinstate Members	Transfer Members	Total Member Added	Total Members Dropped	Gain/ Loss Members
2015-2016	1	0	1	98	33	5	4	140	-105	35
2016-2017	2	-3	-1	66	71	2	1	140	-167	-27
2017-2018	1	-2	-1	79	22	2	14	117	-179	-62
2018-2019	0	-1	-1	37	6	2	4	49	-95	-46
2019-2020	0	-1	-1	24	1	2	0	27	-68	-41
Average	1	-1	-1	61	27	3	5	95	-123	-28









MBR0065 Page 1 of 1 1/6/2020 4:35:16AM